HEART TEMPLATES





Thank you for your downloading this resource. Our subscribers get access to all sorts of exclusive freebies as a perk for being a loyal reader.

To download more free homeschool resources, <u>login to our subscriber library</u>.


by Homeschool Giveaways


© Copyright 2022


All rights reserved. No part of this work may be reproduced or distributed in any form by any means--graphic, electronic, or mechanical, including photocopying, recording, taping, or storing in information storage or retrieval systems—without the prior written permission from the publisher.


Original purchaser is granted permission to print copies for use within his or her immediate family.


For additional resources visit <u>Homeschoolgiveaways.com</u>.




















































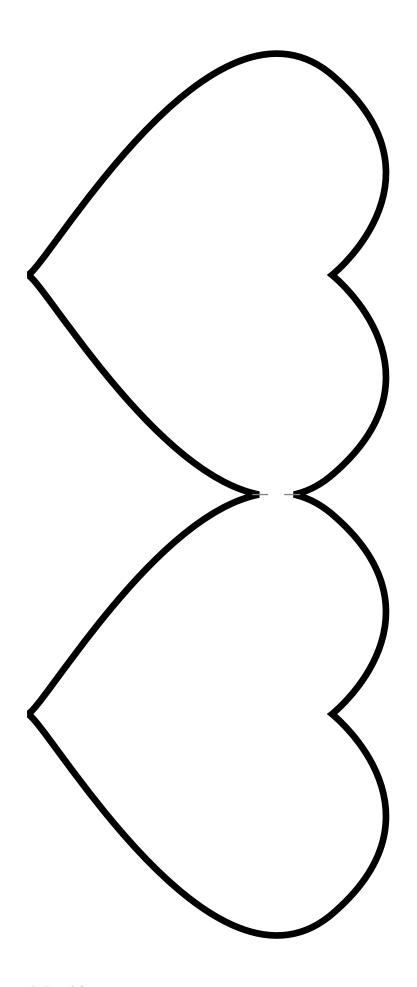


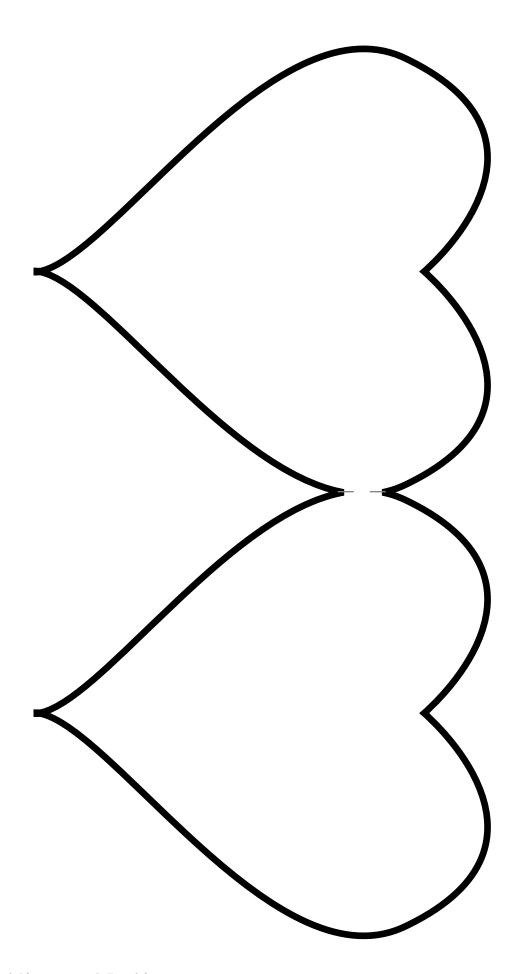








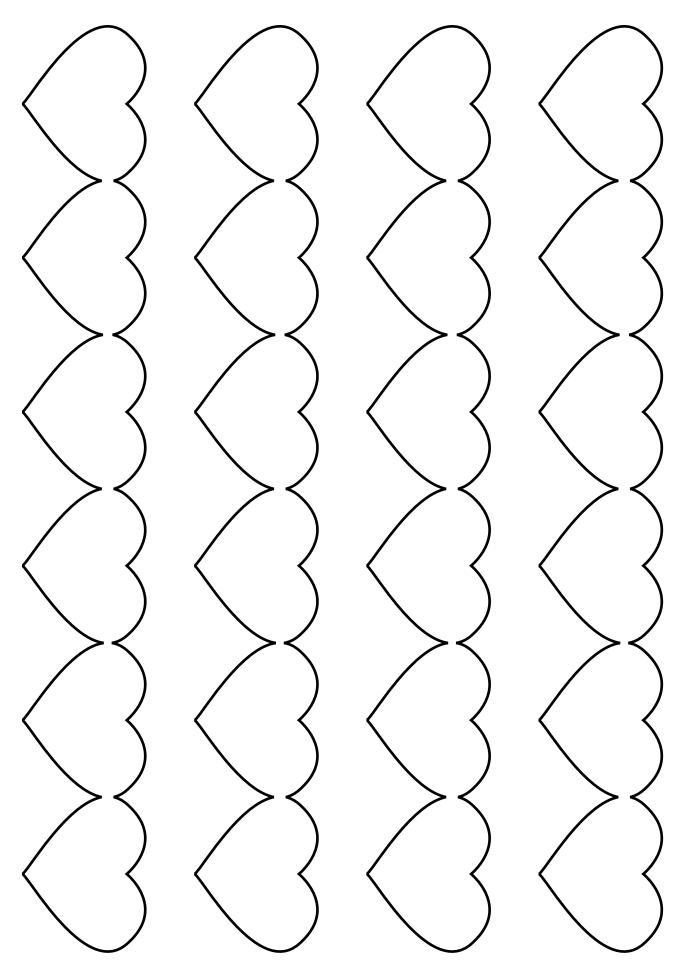


















it in an accordion style back and forth so that you can cut out a string of hearts. Fold the paper along the dotted line, leaving the half of the heart image on top, then fold